



Datasheet

Xitanium Spot / Downlight LED Drivers Single Current

Xitanium 23W/m 0.5A 46V SC 230V 9290 021 04906

Single current LED drivers for enhanced lighting performance

Reliable and cost effective Xitanium single current drivers enable luminaires to deliver high quality light over an industry standard lifetime of 50,000 hours. Specifically designed with low ripple current to address luminaire flickering issues - making this optimal for camera, scanner, and barcode operation. These drivers provide assured reliability, safety, and long-term energy savings.

Benefits

- Designed to operate solutions based on Chip On Board (COB) or mid-power LEDs
- Various power wattage Drivers that are related to the lumen packages/applications
- Independent-version housing design for stand-alone installations

Features

- Small, compact dimensions
- Fixed, SELV output
- Low ripple, low THD
- Specific current and voltage
- Fast Time to Market
- 50,000 hours lifetime

Application

- Public buildings (airports, cinemas,theaters, exhibition halls)
- Retail (supermarkets, shops)
- Office

Electrical input data

| Specification item | Value | Unit | Condition |
|-----------------------------|--------|-----------------|--|
| Rated input voltage range | 220240 | V _{ac} | Performance range |
| Rated input voltage | 230 | V _{ac} | |
| Rated input frequency range | 5060 | Hz | Performance range |
| Rated input current | 0.12 | A | @ rated output power @ rated input voltage |
| Rated input power | 27 | W | @ rated output power @ rated input voltage |
| Power factor | 0.9 | | @ rated output power @ rated input voltage |
| Total harmonic distortion | 20 | % | @ rated output power @ rated input voltage |
| Efficiency | 88 | % | @ rated output power @ rated input voltage |
| nput voltage AC range | 198264 | V _{ac} | Safety operational range |
| Input frequency AC range | 47.563 | Hz | Safety operational range |
| Standby Power | 0.3 | W | |
| Isolation input to output | SELV | | |

Electrical output data

| Specification item | Value | Unit | Condition |
|--------------------------------------|------------------|-----------------|--|
| Regulation method | Constant Current | | |
| Output voltage | 3146 | V _{dc} | -10% operational tolerance on the minimum output voltage |
| Output voltage max. | 60 | V | Maximum output voltage (rms) |
| Output current | 0.5 | A | |
| Output current tolerance ± | 8 | % | |
| Output current ripple LF | ≤ 4 | % | Ripple = peak / average, < 3kHz |
| Output P _{st} ^{LM} | ≤ 1 | | |
| Output SVM | ≤ 0.4 | | |
| Output power | 15.523 | W | |

Electrical data controls input

| Specification item | Value | Unit | Condition |
|--------------------|-------|------|-----------|
| Control method | Fixed | | |

Wiring and Connections

| Specification item | Value | Unit | Туре |
|---------------------------|----------------|-----------------------|--|
| Input wire cross-section | 0.51.5 / 2016 | mm ² / AWG | Type250, solid / stranded wire |
| Input wire strip length | 8.59.5 | mm | |
| Input wire cross-section | 0.751.5 / 1816 | mm ² / AWG | Type250 (Independent), solid / stranded wire |
| Input wire strip length | 8.59.5 | mm | |
| Output wire cross-section | 0.51.5 / 2016 | mm ² / AWG | Type250, solid / stranded wire |
| Output wire strip length | 8.59.5 | mm | |
| Output wire cross-section | 0.751.5 / 1816 | mm ² / AWG | Type250 (Independent), solid / stranded wire |
| Output wire strip length | 8.59.5 | mm | |
| Maximum cable length | 0.6 | m | Total length of wiring including LED module, one way |

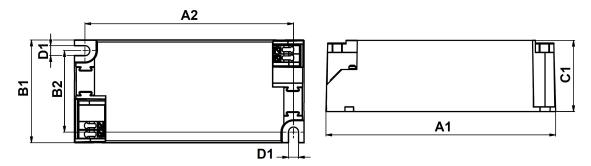


Insulation

| Insulation per IEC61347-1 | Input | Output |
|---------------------------|-------|--------|
| Input | | SELV |
| Output | SELV | |

Dimensions and weight

| Specification item | Value | Unit | Tolerance (mm) |
|-----------------------------|-------|------|----------------|
| Length (A1) | 97.2 | mm | |
| Mounting hole distance (A2) | 88.5 | mm | |
| Width (B1) | 43 | mm | |
| Height (C1) | 30 | mm | |
| Mounting hole diameter (D1) | 4.2 | mm | |
| Weight | 64 | gram | |



Logistical data

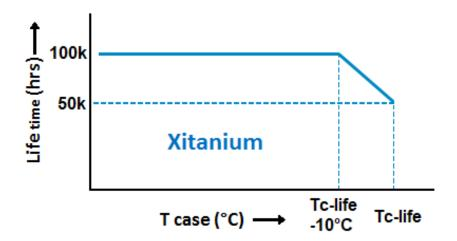
| Specification item | Value |
|--------------------|---------------------------------|
| Product name | Xitanium 23W/m 0.5A 46V SC 230V |
| EOC | 871869970219900 |
| Logistic code 12NC | 9290 021 04906 |
| EAN1 (GTIN) | 8718699702199 |
| EAN3 | 8718699702205 |
| Pieces per box | 50 |

Operational temperatures and humidity

| Specification item | Value | Unit | Condition |
|-----------------------------|--------|------|--|
| Ambient temperature | -20+50 | °C | Higher ambient temperature allowed as long as Tcase-max is not |
| | | | exceeded |
| Tcase-max | 75 | °C | Maximum temperature measured at T _{case} -point |
| Tcase-life | 75 | °C | Measured at T _{case} -point |
| Maximum housing temperature | 110 | °C | In case of a failure, inherent by design |
| Relative humidity | 1090 | % | Non-condensing |

Lifetime

| Specification item | Value | Unit | Condition |
|--------------------|--------|-------|--|
| Driver lifetime | 50,000 | hours | Measured temperature at Tcase-point is Tcase-life. Maximum |
| | | | failures = 10% |



Storage temperature and humidity

| Specification item | Value | Unit | Condition |
|---------------------|--------|------|----------------|
| Ambient temperature | -25+85 | °C | |
| Relative humidity | 595 | % | Non-condensing |

Programmable features

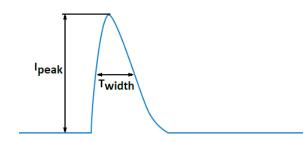
| Specification item | Available | Default setting | Condition | |
|-------------------------------------|-----------|-----------------|----------------------|--|
| Set Adjustable Output Current (AOC) | No | 500 mA | Fixed output current | |
| Adjustable Light Output (ALO) | No | | | |
| DC emergency (DCemDim) | No | | | |

Features

| | T. | I. | I |
|---|----------|----|----------------------|
| Specification item | Value | | Condition |
| Open load protection | Yes | | Automatic recovering |
| Short circuit protection | Yes | | Automatic recovering |
| Over power protection | Yes | | Automatic recovering |
| Hot wiring | No | | |
| Suitable for fixtures with protection class | I and II | | per IEC60598 |

Inrush current

| Specification item | Value | Unit | Condition |
|-----------------------------------|-------|------|---|
| Inrush current I _{peak} | 9.92 | A | Input voltage 230V |
| Inrush current T _{width} | 230 | μs | Input voltage 230V, measured at 50% I _{peak} |
| Drivers / MCB 16A type B | ≤ 65 | pcs | Indicative value |



| MCB | Rating | Relative number of LED drivers |
|-----|--------|--------------------------------|
| В | 4A | 25% |
| В | 6A | 40% |
| В | 10A | 63% |
| В | 13A | 81% |
| В | 16A | 100% (stated in datasheet) |
| В | 20A | 125% |
| В | 25A | 156% |
| В | 32A | 200% |
| В | 40A | 250% |
| С | 4A | 42% |
| С | 6A | 63% |
| С | 10A | 104% |
| С | 13A | 135% |
| С | 16A | 170% |
| С | 20A | 208% |
| С | 25A | 260% |
| С | 32A | 340% |
| С | 40A | 415% |

Driver touch current / protective conductor current

| Specification item | Value | Unit | Condition |
|---------------------------------------|-------|---------|---|
| Typical Touch Current (ins. Class II) | 0.7 | mA peak | Acc. IEC61347-1. LED module contribution not included |

Surge immunity

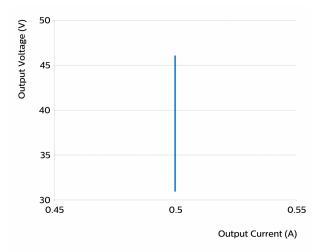
| Specification item | Value | Unit | Condition |
|-----------------------------------|-------|------|---|
| Mains surge immunity (diff. mode) | 1 | kV | Acc. IEC61000-4-5. 2 Ohm, 1.2/50us, 8/20us |
| Mains surge immunity (comm. mode) | 2 | kV | Acc. IEC61000-4-5. 12 Ohm, 1.2/50us, 8/20us |

Application Info

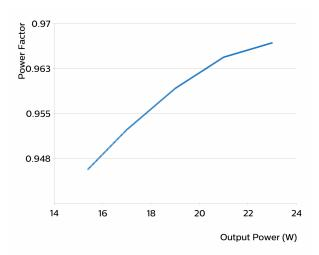
| Specification item | Value |
|--|--|
| Approval marks | CCC / CE / EAC / ENEC / RCM / SELV / TISI / UA |
| Ingress Protection classification (IP) | 20 |
| Noise and hum dB(A) | 20 |
| Application | Indoor Point |
| Mounting Type | Built-in / Independent |

Graphs

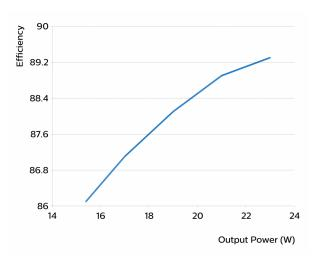
Operating window

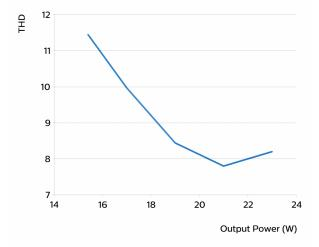


Power factor versus output power



Efficiency versus output power







© 2021 Signify Holding, IBRS 10461, 5600 VB, NL. All rights reserved. UK importer address: Signify Commercial UK Limited, 3, Guildford Business Park, GU2 8XG.

The information provided herein is subject to change without notice. Signify does not give any representation or warranty as to the accuracy or completeness of the information included herein and shall not be liable for any action in reliance thereon. The information presented in this document is not intended as any commercial offer and does not form part of any quotation or contract, unless otherwise agreed by Signify.

Philips and the Philips Shield Emblem are registered trademarks of Koninklijke Philips N.V. All other trademarks are owned by Signify Holding or their respective owners.

Date of release: January 13, 2021 v2